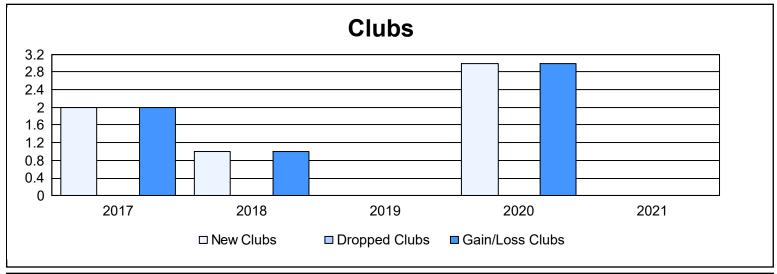
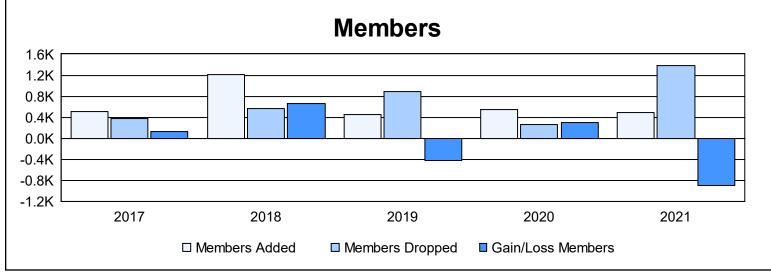
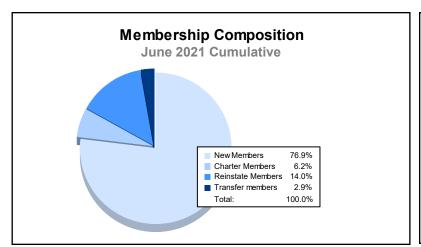
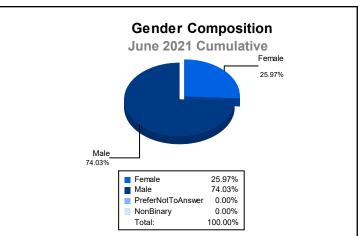
District 300D 5 As of June 2021 Cumulative

Year	New Clubs	Dropped Clubs	Gain/ Loss Clubs	New Members	Charter Members	Reinstate Members	Transfer Members	Total Member Added	Total Members Dropped	Gain/ Loss Members
2016-2017	2	0	2	383	86	20	10	499	377	122
2017-2018	1	0	1	1,131	65	8	11	1,215	556	659
2018-2019	0	0	0	431	6	16	6	459	878	-419
2019-2020	3	0	3	390	104	45	14	553	260	293
2020-2021	0	0	0	372	30	68	14	484	1,375	-891
Average	1	0	1	541	58	31	11	642	689	-47









MBR0065 Page 2 of 2 5/10/2022 2:55:08AM